



# **Threat and Risk Analysis**

### **Riccardo Scandariato**

### Institute of Software Security, TUHH, Germany

ric\*\*\*do.scanda\*\*\*to@tuhh.de

Master Course "Secure Software Engineering" Summer Semester 2022





# Learning objectives

 Learning fundamentals/terminology of risk analysis

• Introduction to **STRIDE** 

**Reading material** See project

• Knowledge repositories of security attacks





## What is risk? Definition from ISO 31000 ISO (2018)

### "Effect of uncertainty on objectives"

- Objectives can have different aspects, and can be applied at different levels
- An effect is a deviation from the expected
  - Can be positive or <u>negative</u> (or both)
  - Can result in opportunities and threats
- Risk is usually expressed in terms of risk sources, potential events, their consequences and their likelihood





# Key Terminology (for software security)

- Asset: something to which a party assigns value and hence for which the party requires protection
- **Risk:** the likelihood of an unwanted incident and its consequence for a specific asset
- **Threat:** a potential cause of an unwanted incident
- Unwanted Incident: an event that harms or reduces the value of an asset
- Vulnerability: a weakness, flaw or deficiency that opens for, or may be exploited by, a threat to cause harm to or reduce the value of an asset





### **Risk Management (in secure software engineering)**

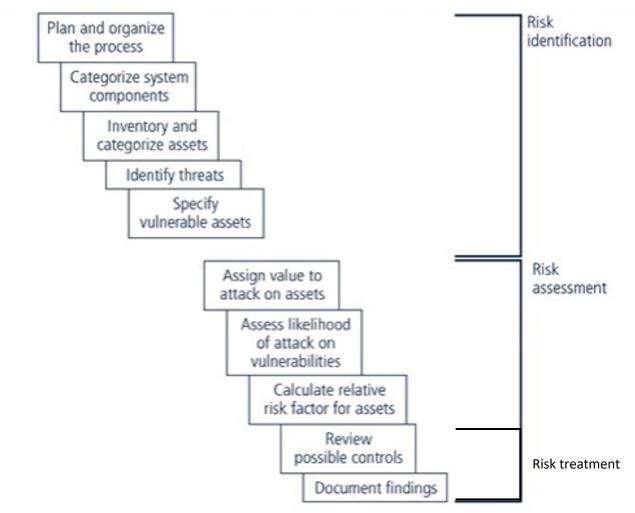
- Risk management is primarily concerned with (i) identifying and (ii) assessing the risks for the software system when in operation
- As well as (iii) treating those risks to reduce their impact on the software and its environment
- Questions
  - (i) What can go wrong?
  - (ii) What is the likelihood of it going wrong?
  - (ii) What will the damage be?
  - (iii) What can we do about it?

**Risk management** can be applied also to:

- security risks for the IT infrastructure
- security risks for the software development infrstructure (supply chain),
- Etc...



# **Components of Risk Management**







# TECHNIQUES FOR THREAT & RISK IDENTIFICATION





# **Several TARA techniques available**

Katja Tuma, Gul Calikli, Riccardo Scandariato, **Threat analysis of software systems: A systematic literature review**, Journal of Systems and Software, 2018

#### 38 papers grouped into 26 techniques

Methodology	$\mathbf{Ref}$	Technique	
Abe et al.	[25]	Threat patterns, negative scenarios	
Almorsy et al.	3	Attack scenarios	
Attack and Defense Trees	26, 27	Attack trees, defense trees	
Beckers et al.	28	MUC	3 groups:
Berger et al.	4	DFDs, rule-based graph matching	J groups.
CORAS	28 4 29	Threat, risk, treatment diagrams and descriptions	Diele eestwie
Chen et al.	22	Attack paths	- Risk centric
Dianxiang Xu and K. E. Nygard	20	Petri-nets	
El Ariss and Xu	30	State charts	- Software centric
Encina et al.	31	Misuse patterns	
Extended i <sup>*</sup>		Attacker agents with goals	- Attack centric
Haley et al.	[36, 21]	Threat tuple-descriptions with rebuttals to claims	- ALLACK CETTLIC
Halkidis et al.	37	STRIDE, Fault tree analysis	
Hatebur, Heisel et al.	38, 39, 40	Problem frames	
J. McDermott et al.	[41, 42]	Abuse cases	
KAOS	43, 44, 45	Threat graphs rooted in anti-goals, anti-models, threat trees	
Karpati et al.	46, 47	MUC maps, MUC, attack trees	
LINDDUN	48	Threat to (DFD) element mapping, threat tree patterns, MUC scen	narios
Liu et al.	49 50	Attacker agents with goals	
P.A.S.T.A.	50	Threat scenarios with associated risk and countermeasures	
STRIDE	9, 10	Threat to (DFD) element mapping	•
Sheyner et al.	51 52 53	Attack graphs 5	$\overline{\Lambda}$
Sindre and Opdahl	52	MUC	
Tong Li et al.	53	Automated generation of attack trees	
Tøndel et al.	54	Threat to (DFD) element mapping Attack graphs MUC Automated generation of attack trees MUC, attack trees MUC	
Whittle et al.	5	MUC 6 3-	$\wedge$ / $\wedge$ / $\wedge$
		E /	

₹1-

2000

Year of publication

2010

2015

2005

# **Risk-centric (e.g., CORAS)**

- Focus on assets and their value to the organization •
- Higher-level model of the system (top-level functionality, assets)
- Aim at estimating the financial loss for the organization in case of threat occurrence •
- And finding the appropriate mitigations to minimize it •
- Method: brainstorming sessions •
- Assets dictate the priority of elicited security requirements •







https://stock.adobe.com/





# Software-centric (e.g., STRIDE)

- Focus is the software system under analysis and its technical organization (components)
- Architectural threat analysis
- Important to include developers in the analysis for 2 reasons:
  - Accurate model of the software
  - Developers learn about assets, risk analysis
- See later in this lecture





# Attack-centric (e.g. Abe et al.)

- Focus the analysis around the hostility of the environment
- Put emphasis on identifying attacker profiles and attack complexity for exploiting any system vulnerability
- Main objectives
  - Achieve high threat coverage



https://stock.adobe.com/

identify appropriate threat migitations





# RISK & THREAT ASSESSMENT AND PRIORITIZATION





# Risk value (a.k.a. rating)

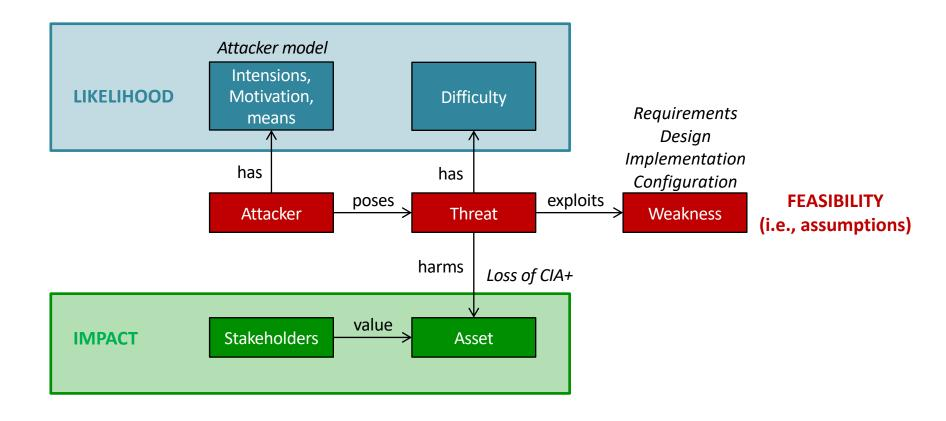
- Goal: attach an importance value to risks
- Why: can be used to prioritize risks and decide on treatment
- Quantitative & qualitative methods for assessing risk, but in general:

Risk value = f(impact, likelihood)





### **Threats and risk analysis** ISO/IEC 15408 (Common Criteria)





# **Starting point: Impact and Likelihood**

- Impact
  - How much value to the stakeholder is involved (e.g., loss of assets, harm of system mission, injury of humans)
  - Loss of value due to a vulnerability/weakness and the resulting successful compromise
- Likelihood
  - How hard it is to mount the attack (nature of the weakness and existence and effectiveness of controls)
  - How motivated and skillful the attacker is





## **Quantitative approaches (with examples)**

Idea: Decompose risk into "parameters" and use a formula

Where is the impact in DREAD?

#### Ranking with DREAD (from Microsoft)

risk = dp + r + e + a + di

- Damage potential (dp)
  - If the threat exploit is successful, how much damage will be caused?
- Reproducibility (r)
  - How easy is it to reproduce the threat exploit? What is the cost to the attacker once he has a working exploit for the problem?
- Exploitability (e)
  - What is needed to exploit the threat? What is the cost to develop an exploit for the problem?
- Affected users (a)
  - What users are actually affected if an exploit were to be widely available?
- Discoverability (di)
  - How easy is it to discover a threat?

Ranking  $\rightarrow$  categorizing. E.g., "Threats with overall ratings between 100 and 50 are classified as high risk, between 50 and 10 are classified as medium risk and between 10 and 1 as low risk" SP-800-30 -- Guide for Conducting Risk Assessments

### **Ranking with OCTAVE**

risk =

- w<sub>r</sub>\* reputation +
  w<sub>f</sub> \* financialloss +
  w<sub>p</sub>\* productivity +
  w<sub>s</sub> \* safety +
  w<sub>l</sub> \* legalpenalties +
  w<sub>o</sub> \* others
- Focus on impact (probability is optional)





# **Reflection: garbage in garbage out?**

 Subjectivity in the input parameters is still present

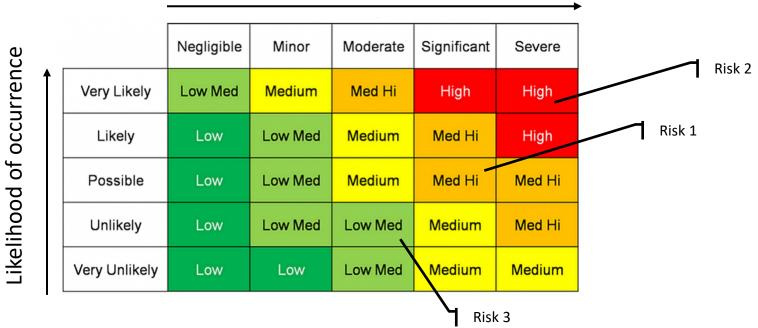
 Sensitivity of the formula to the input parameters needs to be studied







### Qualitative methods based on "heat maps" **Risk Assessment Matrix - Example**



Damage potential



## **Qualitative Risk Assessment**

- Risk is defined in more subjective and general terms such as high, medium, and low
- Qualitative assessments depend more on the expertise, experience, and judgment of those conducting the assessment
  - Useful to adequately communicate the assessment to the organization's management



## **Risk Assessment Matrix**

Institute of

Software Security

- A risk assessment matrix or risk control matrix is a tool used during the risk assessment stage. It's used to identify and document the possibility of risks, as well as to assess the possible harm or disruption that such risks could create.
- Risk assessment matrix is also a visual depiction of the risk analysis that categorises risks according to their likelihood, impact, and overall severity





# THREAT ANALYSIS WITH STRIDE






# Threat Analysis (a.k.a. Modeling)

 Threat Model: <u>Process that reviews the</u> <u>security of any system, identifies problem</u> <u>areas, and determines the risk associated</u> <u>with each area</u>

• Threat Modeling is Iterative (continuous)



# STRIDE



### Security threat assessment

- Systematic approach for threat identification
- Threats are organized into categories, it terms of what attacker is trying to achieve
- STRIDE is a mnemonic
  - Spoofing
  - Tampering
  - Repudiation
  - Information disclosure
  - Denial of service
  - Elevation of privilege

(e.g., impersonate legit user)
(e.g., defacing web site)
(e.g., it wasn't me)
(e.g., Heartbleed)
(e.g., flooding)

(e.g., running as root)





# **STRIDE categories**

#### Threat $\rightarrow$ Property $\rightarrow$ Countermeasure

Threat	Definition	Property	Example
<b>S</b> poofing	Pretend to be someone else.	Authentication	Hack victim's email and use to send messages in name of the victim.
Tampering	Change data or code.	Integrity	Software executive file is tampered by hackers.
Repudiation	Claiming not to do a particular action.	Non-repudiation	"I have not sent an email to Alice".
Information Disclosure	Leakage of sensitive information.	Confidentiality	Credit card information available on the internet.
Denial of Service	Non-availability of service	Availability	Web application not responding to user requests.
Elevation of privilege	Able to perform unauthorized action	Authorization	Normal user able to delete admin account





# Methodology

- Define users and realistic use scenarios
- Gather assumptions
- 1. Model the system w/ DFD diagram (assets)
- 2. Map STRIDE to DFD element types
- 3. Refine threats via threat tree patterns
- 4. Document the threats (e.g., as MUCs)-
- Assign priority via risk analysis (to counter threat explosion problem)
- Draft mitigation associated to threats

Knowledge



# **Profiling the Application**

- Where will the application be deployed DMZ/Internal – complete end to end scenarios
- Who will be the Users (Actors)?

Institute of

Software Security

2

Customers, sales agents, public users, administrators, DBAs

• What are the Data Elements?

User account data, credit card info, patient information

• What rights will the actors have?

Create, Read, Update, Delete

• What Technologies will be used?

OS, Web/App Servers, Databases, Architectures (SOA/EJB)

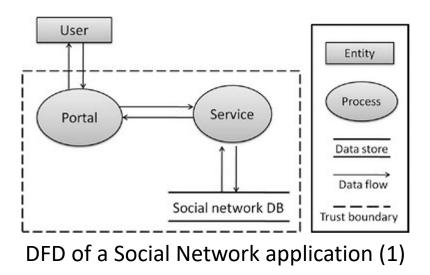
- Programming Language?
- What security mechanisms applied?





# Data Flow Diagram (DFD)

- A data-flow diagram is a way of representing a flow of data through a process or a system.
- DFDs also provide information about the outputs and inputs of each entity and the process itself.
- Shows all relevant steps data goes through



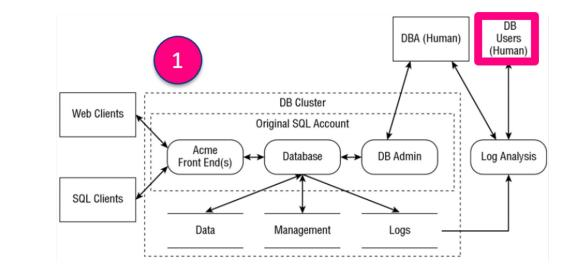
(1) Deng, M., Wuyts, K., Scandariato, R., Preneel, B., & Joosen, W. (2011). A privacy threat analysis framework: supporting the elicitation and fulfillment of privacy requirements. Requirements Engineering, 16(1), 3-32.



## **DFD Elements**

- Process
  - A process is a unit of work that operates on the data
- Data flow
  - A data flow is a named flow of data through a system of processes
- Data store
  - A data store is a logical repository of data
- External entity
  - An external agent is a source or destination of data

## **STRIDE in Action**



2 STRI	DE-pe	er-Ele	ment			
	S	•	R		V	E
External Entity	X		Х			
Process	Х	Х	Х	Х	х	Х
Data Flow		Х		Х	Х	
Data Store		х	?	Х	х	

THREAT EXAMPLES	WHAT THE ATTACKER DOES	NOTES		
Spoofing a process on the same machine	Creates a file before the real process			
	Renaming/linking	Creating a Trojan "su" and alter- ing the path		
	Renaming	Naming your process "sshd"		
Spoofing a file	Creates a file in the local directory	This can be a library, execut- able, or config file.		
	Creates a link and changes it	From the attacker's perspec- tive, the change should hap- pen between the link being checked and the link being accessed.		
	Creates many files in the expected directory	Automation makes it easy to cre- ate 10,000 files in /tmp, to fill the space of files called /tmp /"pid.NNNN, or similar.		
Spoofing a machine	ARP spoofing			
	IP spoofing			
	DNS spoofing	Forward or reverse		
	DNS Compromise	Compromise TLD, registrar or DNS operator		
	IP redirection	At the switch or router level		
Spoofing a person	Sets e-mail display name			
	Takes over a real account			
Spoofing a role	e Declares themselves to be Sometimes opening a sp that role account with a relevant i			

#### Spoofing Threats

3



# **DFD Elements to Threat Categories**

- Only a subset of threat categories are relevant
- Not "everything" can go wrong (unless it's a process)

	S	т	R	I	D	E	
External Entity	х		х				
Process	х	х	Х	х	Х	Х	
Data Flow		х		Х	Х		
Data Store		х	?	х	Х		

2

# **Spoofing threats – Examples**

Table 3-2: Spoofing Threats

THREAT EXAMPLES	WHAT THE ATTACKER DOES	NOTES		
Spoofing a process on the same machine	Creates a file before the real process			
	Renaming/linking	Creating a Trojan "su" and alter- ing the path		
	Renaming	Naming your process "sshd"		
Spoofing a file	Creates a file in the local directory	This can be a library, execut- able, or config file.		
	Creates a link and changes it	From the attacker's perspec- tive, the change should hap- pen between the link being checked and the link being accessed.		
	Creates many files in the expected directory	Automation makes it easy to cre- ate 10,000 files in /tmp, to fill the space of files called /tmp /"pid.NNNN, or similar.		
Spoofing a machine	ARP spoofing			
	IP spoofing			
	DNS spoofing	Forward or reverse		
	DNS Compromise	Compromise TLD, registrar or DNS operator		
	IP redirection	At the switch or router level		
Spoofing a person	Sets e-mail display name			
	Takes over a real account			
Spoofing a role	a role Declares themselves to be Sometimes opening a speci that role account with a relevant nam			

Given by the methodology to get the novice analyst started





# **Tool support**

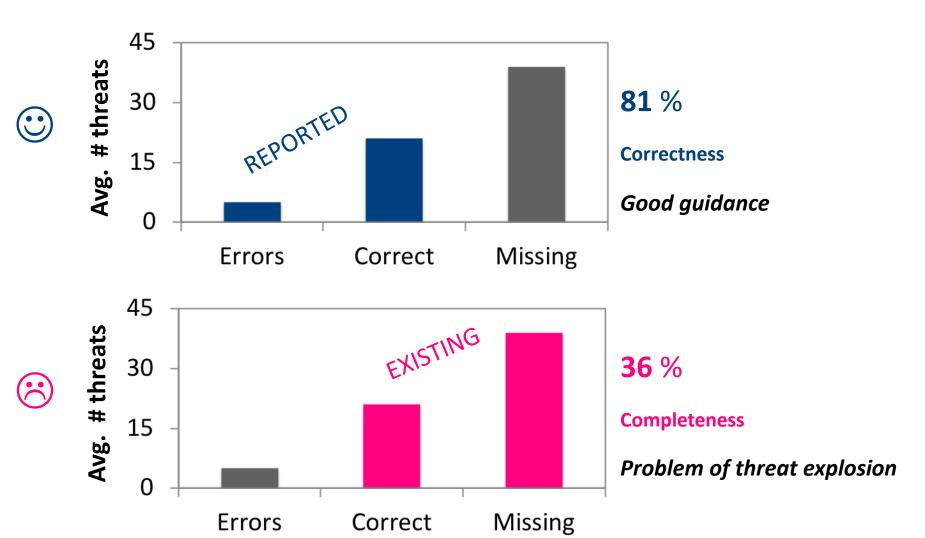
- Microsoft Threat Modeling Tool
  - Draw DFD
  - Add a lot of properties to the DFD elements
  - Tool generates threats
  - Your mileage may vary!

- OWASP Threat Dragon
  - Open source version



## **Is STRIDE effective?**

R. Scandariato, K. Wuyts, W. Joosen, A descriptive study of Microsoft's threat modeling technique, Requirements Engineering), 2015







# KNOWLEDGE REPOSITORIES OF SECURITY ATTACK





• Especially for novices (non security experts)

Institute of Software Security

- Knowledge of "what attackers can do" is needed
  - Adversary tactics, techniques and procedures
  - Knowledge of vulnerabilities and how they can be exploited
- This helps finding threats more efficiently

- Collections of attack types are available
  - 1. To provide inspiration (mainly for novices)
  - 2. When performing a gap analysis (also for experts)
- Known ones: ATT&K, CAPEC (both from MITRE)





## **MITRE's CAPEC**

- <u>Common Attack Pattern Enumerations and Classifications</u>
- CAPEC "is a comprehensive dictionary and classification taxonomy of known attacks that can be used by analysts, developers, testers, and educators to advance community understanding and enhance defenses"[1]
- CAPEC provides a publicly available catalog of common attack patterns (with quite some focus on software security) that helps users understand how adversaries exploit weaknesses in applications (i.e.,

ideal for application threat modeling)





## **CAPEC Attack Patterns**

- Descriptions of the common approaches employed by adversaries to exploit known weaknesses in cyber-enabled systems
- Captures knowledge about how specific parts of an attack are designed and executed, and gives guidance on ways to mitigate the attack's effectiveness
- Contain an "execution flow" step-by-step instructions for an adversary to explore for potential targets, experiment with their assets and defensive mechanisms, if any, and then to carry out the exploit

#### **CAPEC-66: SQL Injection**

 Attack Pattern ID: 66
 Status: Draft

 Abstraction: Standard
 Status: Draft

Presentation Filter: Basic 🗸

#### Description

This attack exploits target software that constructs SQL statements based on user input. An attacker crafts input strings so that when the target software constructs SQL statements based on the input, the resulting SQL statement performs actions other than those the application intended. SQL Injection results from failure of the application to appropriately validate input. When specially crafted user-controlled input consisting of SQL syntax is used without proper validation as part of SQL queries, it is possible to glean information from the database in ways not envisaged during application design. Depending upon the database and the design of the application, it may also be possible to leverage injection to have the database execute system-related commands of the attackers' choice. SQL Injection enables an attacker to interact directly to the database, thus bypassing the application completely. Successful injection can cause information disclosure as well as ability to add or modify data in the database.

#### Source: https://capec.mitre.org/data/definitions/66.html





### **Execution flow – Example for SQL Injection**

#### Execution Flow

#### Explore

Survey application: The attacker first takes an inventory of the functionality exposed by the application.

#### Techniques

Spider web sites for all available links

Sniff network communications with application using a utility such as WireShark.

#### Experiment

1. Determine user-controllable input susceptible to injection: Determine the user-controllable input susceptible to injection. For each user-controllable input that the attacker suspects is vulnerable to SQL injection, attempt to inject characters that have special meaning in SQL (such as a single quote character, a double quote character, two hyphens, a parenthesis, etc.). The goal is to create a SQL query with an invalid syntax.

#### Techniques

Use web browser to inject input through text fields or through HTTP GET parameters.

Use a web application debugging tool such as Tamper Data, TamperIE, WebScarab, etc. to modify HTTP POST parameters, hidden fields, non-freeform fields, etc.

Use network-level packet injection tools such as netcat to inject input

Use modified client (modified by reverse engineering) to inject input.

2. Experiment with SQL Injection vulnerabilities: After determining that a given input is vulnerable to SQL Injection, hypothesize what the underlying query looks like. Iteratively try to add logic to the query to extract information from the database, or to modify or delete information in the database.

#### Techniques

Use public resources such as "SQL Injection Cheat Sheet" at http://ferruh.mavituna.com/makale/sql-injection-cheatsheet/, and try different approaches for adding logic to SQL queries. Add logic to query, and use detailed error messages from the server to debug the query. For example, if adding a single quote to a query causes an error message, try : "' OR 1=1; --", or something else that would syntactically complete a hypothesized query. Iteratively refine the query.

Use "Blind SQL Injection" techniques to extract information about the database schema.


If a denial of service attack is the goal, try stacking queries. This does not work on all platforms (most notably, it does not work on Oracle or MySQL). Examples of inputs to try include: "; DROP TABLE SYSOBJECTS; -- " and "); DROP TABLE SYSOBJECTS; --". These particular queries will likely not work because the SYSOBJECTS table is generally protected.

#### Exploit

**Exploit SQL Injection vulnerability:** After refining and adding various logic to SQL queries, craft and execute the underlying SQL query that will be used to attack the target system. The goal is to reveal, modify, and/or delete database data, using the knowledge obtained in the previous step. This could entail crafting and executing multiple SQL queries if a denial of service attack is the intent.

Techniques Craft and Execute underlying SQL query

#### Source: https://capec.mitre.org/data/definitions/66.html



Study at home

## **Example question**



How is CAPEC related to CWE?

- Have a look at examples in CWE
   CWE-89: SQL Injection <u>https://cwe.mitre.org/data/definitions/89.html</u>
- And CAPEC
  - CAPEC-66: SQL Injection <u>https://capec.mitre.org/data/definitions/66.html</u>



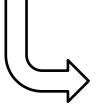


## The weakness(es) that the attack pattern is exploiting (CWEs) are listed in CAPEC-66, in the "Related Weaknesses" section

#### Related Weaknesses

#### CWE-ID Weakness Name

89	Improper Neutralization of Special Elements used in an SQL Command ('SQL Injection')
1286	Improper Validation of Syntactic Correctness of Input



#### **Description in CWE-89**

#### Example 2

The following code dynamically constructs and executes a SQL query that searches for items matching a specified name. The query restricts the items displayed to those where owner matches the user name of the currently-authenticated user.

Example Language: C# (bad code)
 string userName = ctx.getAuthenticatedUserName(); string query = "SELECT * FROM items WHERE owner = '" + userName + "' AND itemname = '" + ItemName.Text + "'"; sda = new SqlDataAdapter(query, conn); DataTable dt = new DataTable(); sda.Fill(dt); 

The query that this code intends to execute follows:

(informative)

SELECT \* FROM items WHERE owner = <userName> AND itemname = <itemName>;

However, because the query is constructed dynamically by concatenating a constant base query string and a user input string, the query only behaves correctly if itemName does not contain a single-quote character. If an attacker with the user name wiley enters the string:

(attack code)

name' OR 'a'='a

for itemName, then the query becomes the following:

(attack code)

SELECT \* FROM items WHERE owner = 'wiley' AND itemname = 'name' OR 'a'='a';





## **CAPEC Attack Pattern & CWE**

- Common Weakness Enumeration (CWE) is a community-developed list of software (and hardware) weakness types
  - CWE serves as a common language and as a baseline for weakness identification. As well as a measuring stick for security tools
- A CAPEC attack pattern is typically a method of leveraging a CWE to execute an attack